GEOGRAPHY The Greenhouse Effect

It is not necessary to carry out all the activities contained in this unit.

Please see *Teachers' notes* for explanations, additional activities, and tips and suggestions.

Theme	The Greenhouse Effect				
Level	A1 – B1				
Language focus	Key vocabulary, word identification, grammar, use of student's own language.				
Learning focus	Using Geography textbooks and accessing curriculum content and learning activities.				
Activity types	Matching, word identification, structuring sentences and text, cloze, multiple choice, reading comprehension, categorising vocabulary, recording learning, developing a learning resource.				
Acknowledgement	Extracts from <i>The Human Planet</i> . Patrick E.F. O' Dwyer. Gill & Macmillan. We gratefully acknowledge Gill & Macmillan for the right to reproduce text in some of these activities.				
Learning Record	 A copy of the Learning Record should be distributed to each student. Students should: Write the subject and topic on the record. Tick off/date the different statements as they complete activities. Keep the record in their files along with the work produced for this unit. Use this material to support mainstream subject learning. 				

Making the best use of these units

- At the beginning of the class, make sure that students understand what they are doing and why. 'We are doing the exercise on page (12) to help you to remember key words / to help your writing skills / to help with grammar' etc.
- You can create your **personal teaching resource** by printing these units in full and filing them by subject in a large ring binder.
- Encourage students to:
 - Bring the relevant subject textbooks to language support class. It does not matter if they have different textbooks as the activities in these units refer to vocabulary and other items that will be found in all subject textbooks. These units are based on curriculum materials.
 - Take some responsibility for their own learning programmes by:



Developing a **personal dictionary** for different subjects, topics, and other categories of language, on an ongoing basis. This prompt is a reminder.



Recording what they have learnt on the *Learning Record,* which should be distributed at the start of each unit.



Keeping their own **files** with good examples of the work produced in language support for different subjects and topics. This file will be an invaluable **learning resource** in supporting mainstream

learning.

• Don't forget that many of the activities in these units are suitable as **homework** tasks, for **self-study**, or for use in the **subject classroom** with the agreement of the subject teacher.



Indicates that answers may be found at the end of the unit.

NAME:

GEOGRAPHY: The Greenhouse Effect

Keywords

The list of keywords for this unit is as follows:

Nouns

activities amount animals area atmosphere balance blanket carbon dioxide change climate coal crop failure drought earth effects existence famine features floods forest fossil fuels gas/gases global warming greenhouse greenhouse effect heat increase living things oil overheating oxygen people rain rainfall rainwater

region sky/skies sun surface temperature trees weather wind wood

Verbs

to absorb to affect to allow to build up to burn to cause to change to create to cut/to cut down to disappear to dissolve to escape to form to heat to increase to interfere to need something to overheat to produce to protect to receive to trap to upset

Adjectives atmospheric balanced changed drv few global huge important increased large most natural outer tropical true upper vast vital warm

Adverbs

directly especially gradually most normally rapidly slowly

Other

in the past

Vocabulary file 1

This activity may be done in language support class or in the mainstream subject classroom.

Word	Meaning	Word in my language
activities		
blanket		
carbon dioxide		
effects		
fossil fuels		
global warming		

Get your teacher to check this and then file it in your resource folder so you can use it in the future.

Vocabulary file 2

This activity may be done in language support class or in the mainstream subject classroom.

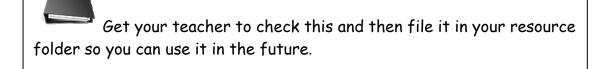
Word	Meaning	Word in my language
greenhouse effect		
overheating		
rainfall		
to absorb		
to affect		
to cut down		

Get your teacher to check this and then file it in your resource folder so you can use it in the future.

Vocabulary file 3

This activity may be done in language support class or in the mainstream subject classroom.

Word	Meaning	Word in my language
to escape		
to heat		
to produce		
to balance		
global		
warm		



Level: all Type of activity: whole class **Focus:** vocabulary, spelling, dictionary, writing **Suggested time:** 10 minutes

Activating students' existing knowledge

Use a spidergram to activate students' ideas and knowledge on the key points in this chapter. See **Teachers' Notes** for suggestions.

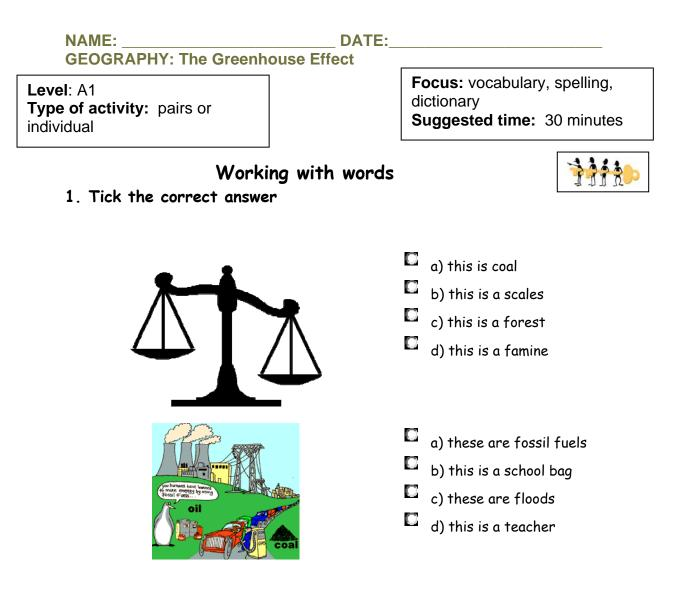
Possible key terms for the spidergram:

global warming greenhouses drought

- Invite students to provide key words in their own languages.
- Encourage dictionary use.
- Encourage students to organise their vocabulary into relevant categories (e.g. meaning, nouns, keywords, verbs etc.).



Students should record vocabulary and terms from the spidergram in their personal dictionaries.



2. Find these words in your textbook.

Write your own explanation for these words. Then write the word in your own language. Use your dictionary if necessary.

Word	Page in textbook	Explanation	In my language
animals			
area			
atmosphere			
drought			



Check that these key words are in your personal dictionary.

NAME: _____ DATE:____ GEOGRAPHY: The Greenhouse Effect

Level: A1 Type of activity: pairs or individual

Picture Sentences

1. Tick the correct answer

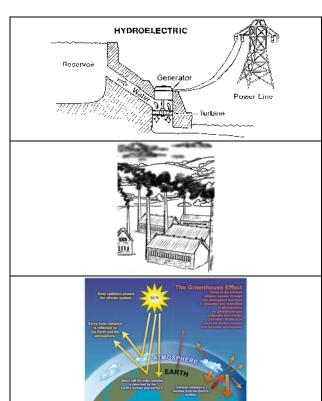
- a) This is a blanket.
- b) These are energy sources.
- c) This is a crop failure.
- a) This is pollution.
- b) This is a lake.
- c) This is an animal.
- a) These are people.
- b) This is a waterfall.
- c) This is the Greenhouse effect.

2. Put these words in the correct order to form sentences.

absorb trees carbon dioxide

increasing effect greenhouse the is

problem another ozone is damage



Focus: vocabulary, basic

Suggested time: 20 minutes

sentence structure

NAME:	DATE:	
GEOGRAPHY: The Gre	enhouse Effect	

Level: A1 / A2 Type of activity: pairs or individual **Focus:** word identification, vocabulary **Suggested time:** 20 minutes

Odd One Out



1. Circle the word which does not fit with the other words in each line.

Example:	apple	orange	banana (taxi)	
boy		gases	fuel	coal
tropi	ical	car	global	climate
eartl	h	floods	girl	animals
sky		sun	moon	house

2. Find these words in your textbook. Then put them in short sentences in your own words. Use a dictionary if necessary.


to absorb	
to disappear	 -
to increase _	
to protect	 -
to overheat .	
Å	

Check that these key words are in your personal dictionary.

Level: A2 / B1 Type of activity: individual

Geography Keywords

Focus: key vocabulary Suggested time: 20 minutes



Fill in the missing letters of the keywords listed below.
 On the line beside each word, write whether the word is a noun, an adjective or a verb.

g_ob_l	
t_opic_l	
f_re_t	
g_se_	

2. Write as many words as possible related to **the Greenhouse Effect**. You have 3 minutes! NAME: DATE: **GEOGRAPHY: The Greenhouse Effect**

Level: A1 / A2 Type of activity: pairs or individual

Focus: key vocabulary, pronunciation, spelling Suggested time: 20 minutes

Unscramble the letters Look at each word 1. A type of fossil fuel CLOA as you write the answer. Answer Is your <u>spelling</u> correct? 2. People are cutting down trees in the... FRSOET Can you pronounce Answer the word? Do you know what ATOMPSHREE 3. Carbon dioxide traps heat in the... the word means? Answer Have you got this word in your 4. The overheating is called... **GBOLLA WRMAIGN** personal dictionary? Answer _____ Solve the secret code

English=	R	V	D	Ε	F	A	Ν	Μ	0	S	Т	Н
Code=	В	X	У	F	G	Q	R	0	L	Ε	A	W

example: (code) EAWYFRA = STUDENT (English)





12





Level: A2 / B1 Type of activity: pairs or individual **Focus:** reading comprehension, extracting meaning from text, vocabulary **Suggested time:** 30 minutes

Completing sentences

Fill in the blanks in these sentences. Use words from the Word Box below.

The overheating of the earth's atmosphere is called_____ warming and

is causing______ to change rapidly. This is caused by the greenhouse

effect. The earth's surface is heated by the sun. The earth's surface

heats the ______. In the past the balance of ______ in the

atmosphere allowed most of this heat to escape into outer space so that the earth's atmosphere did not overheat.

What are the causes of global warming?

People are burning______ fuels, such as coal, gas and oil, and wood. This produces huge amounts of carbon dioxide which is trapping heat, much like a blanket, in the upper atmosphere.

Word Box

fossil	global	climate	
gases	atmos	phere	

NAME: _____ DATE: GEOGRAPHY: The Greenhouse Effect

Level: A2 / B1 Type of activity: individual **Focus:** key vocabulary, topic information, reading comprehension, multiple choice **Suggested time:** 30 minutes

Multiple choice



Read the text below and choose the best answers.

Trees absorb carbon dioxide which people and animals produce. Trees also 'breathe out' oxygen which all living things need. These processes are vital for a balanced existence. However, people are cutting down vast areas of tropical forests, and so upset this balance. Now people's activities are interfering with this balance, and the atmosphere is now trapping this heat and so is overheating. What are the effects of these actions on climates?

The increase in temperature of the earth's atmosphere is causing: the climates in some areas to change. This is especially true in areas which normally receive little but vital rainfall. When this rain does not fall it causes drought, crop failure and famine.

1. What do trees absorb?		
a) milk	b)	carbon dioxide
c) nothing	d)	bread

- 2. What do trees breathe out?
 - a) carbon dioxide b) oxygen c) hydrogen d) nothing
- 3. What are people cutting down?
 - a) tropical forestsb) nothingc) fuelsd) gases
- 4. Is this interfering with the earth's atmosphere?a) Yesb) No
- 5. Does the rain cause drought and famine when it does not fall?a) Yesb) No

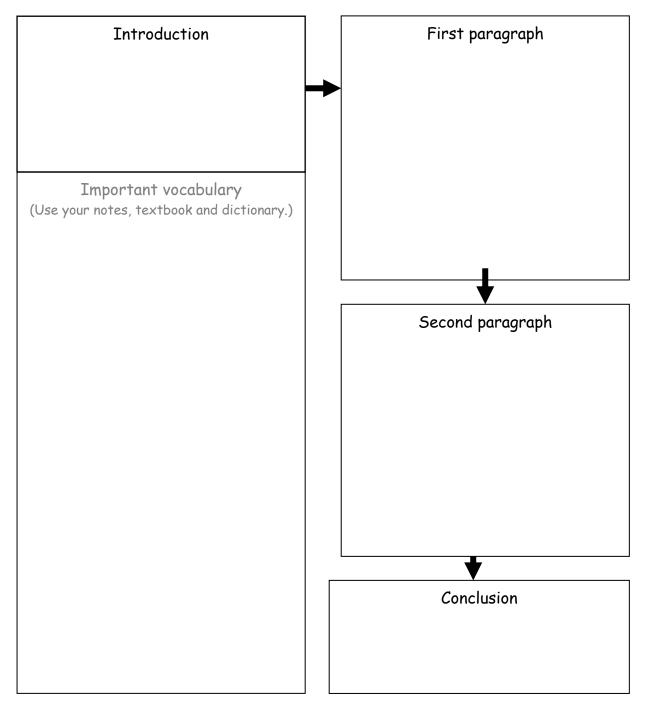
NAME: _____ DATE:____ DATE:____ DATE:_____ DATE:______ DATE:_______ DATE:______ DATE:______ DATE:______ DATE:______ DATE:______ DATE:______ DATE:______ DATE:_______ DATE:________ DATE:________ DATE:________ DATE:_________ DATE:________ DATE:________ DATE:________ DATE:________ DATE:_______ DATE:_______ DATE:________ DATE:________ DATE:________ DATE:_______ DATE:________ DATE:________ DATE:________ DATE:________ DATE:________ DATE:_________ DATE:___________ DATE:_________ DATE:________________ DATE:_______________ DATE:_______________________________

Level: A2 / B1 Type of activity: pairs / small groups

Focus: vocabulary, structure, planning and creating text **Suggested time:** 40 minutes

You are going to write a piece of text on the topic 'How we contribute to global warming'. Read the title carefully. Make sure your text focuses on the title. Use your keyword list and textbook to help you.

First plan what you are going to write by making notes on this chart:



NAME: DATE:	
NAME: DATE: GEOGRAPHY: The Greenhouse Effect	
Use your plan and write your text.	
Title	
When your teacher has checked this, file it in	Have you ticked
your folder so you can use it in the future.	this activity on your Learning Record?

© English Language Support Project for Post-Primary schools - www.elsp.ie Trinity Immigration Initiative 2007-2009

NAME:			DATE:
GFOGR	APHY: Th	e Greenhouse	Effect

Level: all Type of activity: individual and whole class **Focus:** describing processes using adverbs **Suggested time:** 40 minutes

Grammar points



We can use adverbs to describe how something happens Which of these two adverbs **rapidly/slowly** belongs to which sentence:

Adverbs

Gas burns _____.

Trees grow _____.

Adverbs are often associated with particular verbs. For example, we say: *to shout loudly*, we don't often say *to shout softly*.

1. Can you find an adverb in column B, which suits a verb in column A? Check your dictionary if you don't understand some words.

A verbs	B adverbs
eat	carefully
walk	happily
work	slowly
play	fast
climb	deeply
breathe	quickly
laugh	loudly
listen	impatiently
run	attentively
wait	hard

E H

Note: Many adverbs end in *ly*. What are the two exceptions in the list above? Can you think of any other exceptions?

2. Write five sentences using 5 of the verb/adverb combinations from the box above.

DATE:

GEOGRAPHY: The Greenhouse Effect

Level: A2/ B1 Type of activity: individual/pair Focus: present continuous Suggested time: 45 minutes

Grammar Points



The present continuous tense

We have two ways of talking about what happens in the present. The **present simple** tense is used to talk about things we do again and again. For example: John walks to school every day.

The **present continuous** tense is used to talk about things that are happening now.

For example: John is walking around the room.

1. Read this text and circle all the verbs that are in the **present continuous** tense.

The deserts of the world are growing bigger. Every year the area of desert advances. Africa is suffering from this problem but there are deserts on every continent. Farmers are watering their land in order to grow crops. Experts say that the greenhouse effect is causing changes to climate. Temperature is rising. The ice is melting at the north and south poles.

2. Write five sentences describing what is happening in your classroom now. Use the **present continuous** tense.



Levels A1 and A2

Alphaboxes

Using your textbook, find one word beginning with each of the letters of the alphabet. Write the word in the relevant box. You could also write the word in your own language.

your own language.			
۵	b	с	
d	e	f	
9	h	i	Do you understand all these words?
j	ĸ	1	Get your teacher to check this, then
m	n	0	file it in your folder so you can use it in the future.
р	9	r	
S	+	u	
V	W	хуz	

DATE:

NAME:				DATE
GEOGRAPHY	: The	Greenhouse	Effe	ect

Word search



Find the words from the list below. When you have found all the words, write each word in your own language.

Х	J	υ	D	I	A	۷	G	Α	S	Е	S						S	I	G	F	S	М						
У					С	R	J	Ρ	J	L									Κ									
D					Ν	Ι	Н	Ν	Κ	S	А	I							Q	Х								
У					G	L	0	В	А	L	М	J			Т	У			В	Ζ								
Ν					۷	U	Т	1	Ι	Ι	Q	У			Т	Т			Х	Κ								
0	S	Ζ	Ν	۷	Μ	Ι	Ρ	Ζ	G	0	С	S	Ν	U	L	Е	Α	R	Т	Н	В	G	S					
D	G	С	F	А	Т	М	0	S	Ρ	Н	Е	R	Е	U	۷	۷	В	Ν	Ν	у	С	Q	В	Ρ	Т			
С	W	G	Κ	Ν	С	С	Т	G	у	W	F	F	Α	С	Ι	L	۷	Ν	L	S	F	W	М	A	S			
Ρ	Х	D	Ζ	Q	С	U	W	Α	R	М	Ι	Ν	G	Α	С	Ρ	Ν	G	۷	۷	I	I	Ζ	Q	Ρ			
I	J	Ν	F	L	Ν	у	С	Α	U	S	Ι	Ν	G	Q	Е	Х	Т	Т	R	0	Ρ	I	С	Α	L			
Q	Н	Κ	Т	Ρ	R	М	W	F	Ν	Ν	Q	Н	R	L	С	L	I	М	A	Т	Е	S	Е	I				
L	W	L	U	R	Q	0	Н	D	А	F	L	0	۷	Е	R	Н	Е	А	Т	Ι	Ν	G	Н	Т				
Т	U	У	۷	В	Ν	у	F	В	Ι	V	D	Μ	Х	В	Α	Е	Q	Α	Н	D	С	S	М	D				
G	D	I	Ζ	0	Х	С	U	Т	Т	Ι	Ν	G	Ν	G	н	٧	М	Е	L	Ρ	I	Н	R	0	R			
1	V	I	Н	F	U	Е	L	S	А	U	Т	Х	J	۷	Ζ	С	R	S	۷	М	F	0	S	S	Ι	L		
A	G	F	Ζ	I	U	у	А	L	J	L	W	Н	D	Ζ	Т	Т	R	А	Ρ	Ρ	I	Ν	G	G	0	R	L	
L	L	Ν	Ρ	W	F	L	0	0	D	Ι	Ν	G	В	D	G	В	D	R	۷	F	Μ	W	Q	۷	Х	Ν	Н	В
			J	Ρ	В	у	D		D	М	D	В	Q		Ζ	0	G	Х	W		L	Т	Т	Е	S			
				Х	G	Q				Ν	Κ	Х				l	В	Κ				В	F	В				

ATMOSPHERE	GASES
CAUSING	GLOBAL
CLIMATES	OVERHEATING
CUTTING	TRAPPING
EARTH	TROPICAL
FLOODING	WARMING
FOSSIL	
FUELS	

20

NAME: _____ DA GEOGRAPHY: The Greenhouse Effect


Play Snap

Make Snap cards with 2 sets of the same keywords. See *Notes for teachers* for ideas about how to use the cards.

 \succ ----climate climate ----fossil fossil fuel fuel -----

NAME: _____ DATE:_____ GEOGRAPHY: The Greenhouse Effect

atmosphere	atmosphere
greenhouse	greenhouse
oil	oil



NAME: _____ D/ GEOGRAPHY: The Greenhouse Effect

Answer key

Working with words, page 8 1. b,a

Picture Sentences, page 9

1.b,a,c Trees absorb carbon dioxide. The Greenhouse Effect is increasing. Ozone damage is another problem.

Odd one out, page 10 Boy, car, girl, house

Geography Keywords, page 11 Global, adjective, tropical, adjective, forest, noun, gases, noun

Unscramble the letters, page 12

Coal, forest, atmosphere, global warming Secret code: earth

Completing text, page 13

The overheating of the earth's atmosphere is called **global** warming and is causing **climate** to change rapidly. This is caused by the greenhouse effect. The earth's surface is heated by the sun. The earth's surface heats the **atmosphere**. In the past the balance of **gases** in the atmosphere allowed most of this heat to escape into outer space so that the earth's atmosphere did not overheat.

What are the causes of global warming?

People are burning **fossil** fuels, such as coal, gas and oil, and wood. This produces huge amounts of carbon dioxide which is trapping heat, much like a blanket, in the upper atmosphere.

Multiple choice, page 14 1b,2b,3a,4a,5a

Grammar points, page 17

The following are suggested answers only other answers are also possible, check with your teacher.

Eat quickly, walk slowly, work hard, play happily, climb carefully, breathe deeply, laugh loudly, listen attentively, run fast, wait impatiently.

Another common exception is the adverb well, from the adjective good.

Grammar points, page 18

The present continuous tense

The deserts of the world <u>are growing</u> bigger. Every year the area of desert advances. Africa <u>is suffering</u> from this problem but there are deserts on every continent. Farmers <u>are watering</u> their land in order to grow crops. Experts say that the greenhouse effect <u>is causing</u> changes to climate. Temperature <u>is rising</u>. The ice <u>is melting</u> at the north and south poles.

Word Search, page 20.

ХJ	υD															I	G	F	s	м						
У			С	R	J	Ρ	J	L	У							υ	κ	F	Ρ							
D			Ν	Ι	н	Ν	к	S	А	Ι							Q	Х								
У			6	F	Ð	₿	A	F	Μ	1			т	У			В	Ζ								
Ν			V	υ	Т	J	I	Ι	Q	У			Т	Т			Х	к								
OS :	ΖN	V	Μ	I	Ρ	Ζ	G	0	С	S	Ν	υ	L	Ð	A	R	Ŧ	н	в	G	s					
DG	СF	A	Ŧ	₩	Ð	s	P	н	Ð	R	Ð	υ	V	V	В	Ν	Ν	У	С	Q	В	Ρ	Т			
CWO	GΚ	Ν	С	С	Т	G	У	W	F	F	Α	С	Ι	L	V	Ν	L	S	F	W	Μ	А	S			
ΡX	DΖ	Q	С	υ	₩	A	R	₩	Ŧ	4	6	Α	С	Ρ	Ν	G	V	V	Ι	Ι	Ζ	Q	Ρ			
IJI	NF	L	Ν	У	e	A	¥	s	Ŧ	4	6	Q	Е	х	Т	Ŧ	R	Ð	₽	Ŧ	e	A	F			
QHI	кτ	Ρ	R	М	W	F	Ν	Ν	Q	н	R	L	e	F.	Ŧ	₩	A	Ŧ	Ð	s	Е	Ι				
LW	Lυ	R	Q	0	н	D	Α	F	L	Ð	¥	Ð	R	н	Æ	A	Ŧ	Ŧ	4	6	н	Т				
τυ	УV	В	N	У	F	в	Ι	V	D	м	х	в	Α	Е	Q	Α	н	D	С	s	м	D				
GD	ΙZ	0	Х	e	¥	Ŧ	Ŧ	Ŧ	4	6	Ν	G	н	v	Μ	Е	L	Ρ	Ι	н	R	0	R			
JV	IН	F	¥	Ð	F	s	Α	υ	Т	Х	\mathbf{J}	V	Ζ	С	R	S	V	Μ	F	Ð	s	s	Ŧ	F		
A G	FΖ	I	υ	У	А	L	J	L	W	н	D	Ζ	Т	Ŧ	R	A	۴	۴	Ŧ	н	6	G	0	R	L	
	NP																									В
		Ρ															W									
		Х	G	Q				Ν	к	Х				J	В	κ				В	F	В				